SAMPLING CHECKLIST



Thank you for trusting SDMyers with your testing needs! As you get your samples and prepare for shipping, please follow this guide to ensure samples are high quality, easily identifiable, and all required information is provided so that you can get the best possible diagnostic information.

Failure to provide All Required Information will result in delays to your order!!

PΙ	ease	Follow	This	Check	clist	for	your	Orc	ler:
----	------	--------	------	-------	-------	-----	------	-----	------

1.	☐ Provide your PO Number , or note alternative form of payment:
	Payment information is required for processing any samples.
2.	☐ Contact SDMyers if this is a Rush Order at 330.630.7000.
3.	☐ Complete the Liquid Testing Order Form
4.	☐ Print Sampling Forms and fill out for all Assets being Tested
	a. Use pre-populated forms from Transformer Dashboard:
	Make it easy on yourself: Download pre-populated forms for your equipment and save time!
	Log in at SDMyers.com ▶ Sampling Forms ▶ Select Equipment ▶ Sampling Form Packet
	 Blank forms are available in your Sampling Packet for New Assets from the same location (choose Blank Form Packet to download).
5.	☐ Follow the Liquid Sampling Instructions in this packet for all samples
	 a. Sampling should not be performed during rainy weather to ensure accuracy. b. Fill Out "Sampling & Inspection Form" completely for All Assets! i. MINIMUM REQUIRED INFO (ORDER WILL BE DELAYED IF NOT PROVIDED):
	Serial#, Sample or Top Temperature (°C), Liquid Type, Equipment Type
	ii. Fill out the form completely to ensure the most accurate diagnostics
6.	☐ Prepare your Samples before Packing and Shipping:
	 a. Ensure All Containers are Fully Filled and Securely Closed b. Ensure All Containers are Labeled, and Sampling & Inspection Forms are filled out i. Required: Serial# or TC# if available
7.	☐ Package according to Packing Instructions
8.	☐ Ship your Samples to the Lab
	 a. US Orders Attention: LAB, SDMyers, 180 South Ave, Tallmadge OH 44278 i. Important: DOT / EPA Regulations require special packaging, labeling, and shipping for chlorinated dielectric liquids (e.g. PCB, Askarel, Wecosol). Contact your SDMyers account representative for assistance.
	b. International Orders Testmark Laboratories 6820 Kitimat Road, Unit #4

Mississauga, ON L5N 5M3, Canada // Phone: 905.821.1112

i. Declare customs value of Less Than \$15 USD on your documentation.

the Resources section under Sampling and Shipping Forms.

ii. Additional international shipping instructions are available from SDMyers.com in

LIQUID TESTING ORDER FORM

COMPANY NAME	CUSTOMER#			
CONTACT PERSON	PHONE			
ADDRESS				
СІТҮ	STATE	ZIP		
SAMPLE DATE P. O. NUMBER				

SDMyers.



NO.	QTY	TEST NAME	TEST DESCRIPTION		12 oz	4 oz	SYR	16 oz
4000		CriticalPac	Critical transformers		1	1	1	-
4001		PowerPac1	Non-critical transforr	mers, baseline	1	1	1	-
4002		PowerPac2	Non-critical transforr	mers, ongoing	1	1	1	-
4003		DistributionPac	Distribution-class tra	nsformers	1	1	1	-
4004		LTCPac	LTC testing without F	PC/FC	1	1	1	-
4012		LTC Complete	Load Tap Changers		2	1	1	-
4005		RegPac—Single	Regulators < 500 gal	lons	1	1	1	-
4006		RegPac—Three	Regulators > 500 gal	Regulators > 500 gallons		1	1	-
4007		RegPac—Step	Step-voltage regulators		1	1	1	-
4008		OCBPac	Oil Circuit Breakers		1	1	1	-
4009		SwitchPac	Switchgear		1	1	1	-
4051		SilPac	Silicone		1	1	1	-
4060		SilPac Plus	SilPac with furanic co	SilPac with furanic compounds		1	1	-
4010		S-FluidPac	FR3, Biotemp, ENV-200, Midel, Alpha 1		1	1	1	-
4063		Natural Ester Pac	Natural ester critical transformers		1	1	1	-
4064		FR3 Pac Plus	New transformers with FR3		1	1	1	-
4052		AskPac	Askarel package Hazmat: These liquids require special hand		ndling.			
4058		WecPac	Wecosol/Perclene	Please refer to DC				ctions.

NOTE: EACH TEST BELOW REQUIRES THE FOLLOWING ADDITIONAL CONTAINERS.

	ton red electrical		•••••			
4041	Liquid Screen (LS)	7 tests of basic fluid quality	1	-	-	-
4042	Dissolved Gas Analysis (DGA)	Measures dissolved gas content	-	-	1	-
4043	Karl Fischer (KF)	Measures moisture content	-	1	-	-
4046	Dissolved Metals (ICP)	Copper, iron, aluminum	1	-	-	-
4047	Inhibitor Content (INH)	Oxidation inhibitor	-	-	1	-
4050	Furans Analysis (FUR)	Paper degradation compounds	-	1	-	-
4054	Liquid Power Factor (LPF)	Measures dielectric losses	1	-	-	-
4067	D1816 Dielectric	Dielectric breakdown voltage	-	-	-	1
4044	PCB-Fluid	Regulatory compliance	1	-	-	-
4048	PCB-Solid	Regulatory compliance	1	-	-	_
4049	PCB-Wipe	Regulatory compliance	1	-	-	-
4025	Corrosive Sulfur	Determines presence or absence	1	-	-	-
4066	PC/FC	Particle count/filming compounds	1	-	-	-
4081	Particle Count	Determines size and number	1	-	-	-



IMPORTANT!

- Use **only** the containers we provide.
- **Remove** desiccant tablet before filling.
- Fill all containers **completely** to the neck.

LIQUID SAMPLING INSTRUCTIONS

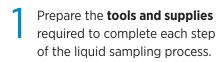


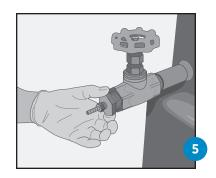
These instructions are intended to provide some basic guidance on drawing your own transformer liquid samples. They assume the reader is familiar with high-voltage transformers, the risks and liabilities involved in working with and/or around energized electrical equipment, the required safety procedures and PPE, regulations including those from OSHA, NESC, and other state and local regulators. Safety is the number one priority.

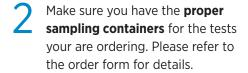
This information is provided for guidance only. SDMyers assumes no responsibility or liability for any use or misuse of this information. Contact SDMyers at 330.630.7000 with any questions, or consult a qualified electrical technician.

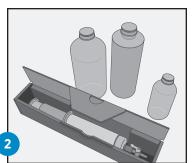
SDMyers provides required sampling containers. Failure to provide liquid samples only in these SDMyers-approved containers may result in the Company's refusal to process your order. Thank you for your understanding and cooperation!

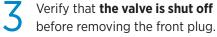


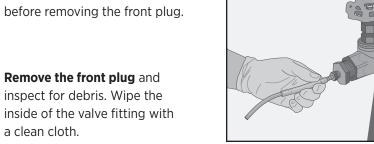


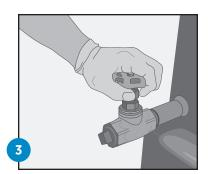









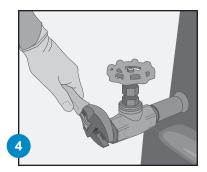




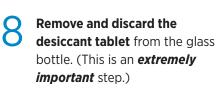
Affix the tubing reducer to the inside of the clean valve fitting. Tighten with moderate torque.

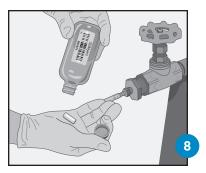


Flush the valve as follows: 50 oz. for a 1" valve. 60 oz. for a 2" valve. (Tubing here is optional.)



Fill the plastic bottle 2/3 full. Shake the bottle. Discard the liquid. Fill the bottle to the neck and secure the cap tightly.

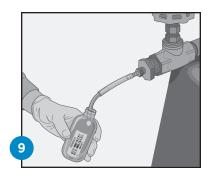




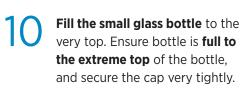
LIQUID SAMPLING INSTRUCTIONS-PAGE 2

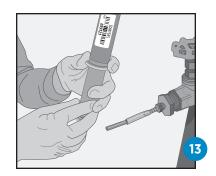


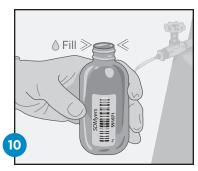
Failure to provide liquid samples only in SDMyers-approved containers may result in the Company's refusal to process your order. If you have any questions, please contact us at 330.630.7000. Thank you!



Fill the small glass bottle 2/3 full. Shake the bottle. Empty the bottle to discard the liquid.

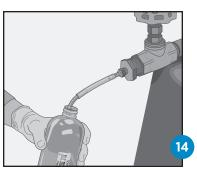


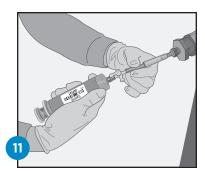




Evacuate air from the sampling syringe. Attach the flexible tubing provided inside the syringe box .

Draw 50 ml of liquid into the sampling syringe and evacuate the syringe. Draw another 50 ml of liquid into the syringe.

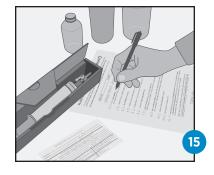


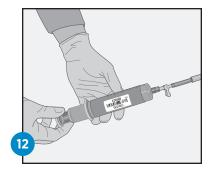


Hold the syringe upright so that air bubbles rise to the stopcock.

Dispel the bubbles. Reduce the volume in the syringe to 42 ml.

Fill the large glass bottle 2/3 full. Shake the bottle. Empty the bottle to discard the liquid. Fill the bottle to the neck. Secure the cap tightly.





Complete all accompanying paperwork thoroughly and accurately. Proceed to Packing Instructions.

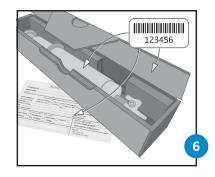
PACKING INSTRUCTIONS



These instructions are provided to make sure your samples will arrive safely to our facility and will be processed successfully. Improper packing will greatly compromise your samples. (Unfortunately, we see it all too often.) If you have any question whatsoever, please contact us at 330,630,7000. We always welcome your call!



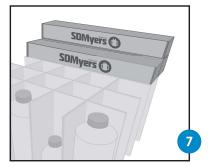




Use a plastic bag as a liner for the shipping carton to help contain fluid spills in the event of damage during shipping.




Be sure to tighten all bottle **caps** securely before loading the bottles into the shipping carton.




Label each bottle properly so that the samples can be successfully received, identified and processed.

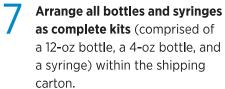






Place all syringes in their respective boxes (keeping all bar codes matched up) and position them horizontally across the top of the bottles in the bottom tier.







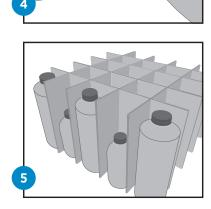








Secure the shipping carton with clear packing tape and place an adhesive address label on the top surface of the carton.



CONTRACTOR - Third Party Name:



MAKING IT EASY: Download pre-populated forms for your equipment and save time!

Log in at SDMyers.com ▶ Sampling Forms ▶ Select Equipment ▶ Sampling Form Packet

Highlighted Fields ARE REQUIRED AT MINIMUM.

Sampling & Inspection Report - TRANSFORMERS & REGU	LATORS TC #:
	(Circle/Check Choices Below)
Date Technician	<u>Tests & Packages</u>
	CriticalPac SilPac OS(D877) PF Metals
Customer Number	PowerPac 1 SilPac Plus DBPC Furan PCB
-	PowerPac 2 WecPac Reg-Single Reg-Step Reg-Three
Customer Name	Distribution AskPac Natural Ester Pac S-FluidPac
	□ DGA#°C
Sub Name	(syringe #) (NEEDED FOR % SAT CALCULATION)
- Cab Harrio	
Unit No	Specialty Testing Particle Count* Flash/Fire Point* AGE
Unit No.	
Othor	Particle & Filming Viscosity DP
Other	Corrosive Sultur D1816 : 2 mm gap 1 mm gap
MC D	Resistivity* Other*:
Mfg By Mfg Date	*Additional Plastic Bottle **D1816: 16 oz Glass, per gap tested
	Liquid Type
Serial No.	Oil FR 3 Beta Env-200
	Silicone Biotemp Alpha-1 Other
kVA Insulation Type: Heat Rise°C	R-Temp Luminol Midel
·· —————	Hazmat Shipping Required for the following Liquid Types:
High Voltage Delta Wye	Askarel / Pyranol Wecosol Perclene
	Wemco-NF PCB Contaminated Sample >=450 ppm
Low Voltage Delta Wye	Equipment Type
	Transformer Cabinet Pop Top Precipitator Rectifier
Total Weightkg	GSU WGSU WTSU Auto Transf. Reactor
NOTE:	
Transformer Class Energized Y N	ů ů
	Step Volt. Regulator Other:
Impodance 0/	<u>Location</u>
Impedance%	Outdoor Platformft. high
Dhace/Cueles	☐ Ground ☐ Mezzanineft. high
Phase/Cycle:Ph. /Hz	☐ Basement ☐ Roofft. high
	☐ Indoor- Floor # ☐ Poleft. high
Ballonsliters	Additional Equipment
	Radiators: Yes No Oil Pumps: Yes No
<u> Visual Inspection / Gauge Readings</u>	Fans: Yes No LTC Comp: Yes No
	H2O Cooled: Yes No
Liquid Level: Ve ry Low Low Normal High	Bushing Location: ☐ Top ☐ Side ☐ Top&Side
Top Liquid Temperature:°C	☐ Top Enclosed ☐ Side Enclosed
Press./Vac Gauge Reading:	Valve Extension System: ☐ None ☐ Top
Pressure (+) Vacuum (-)	☐ Bottom ☐ Top & Bottom
Paint: Good Fair Poor	Servicing Information
Leaks: No Yes	Top FPVin. Valve Plug
If Yes, where?	Bottom FPVin. Valve Plug
Additional Information:	Valve Location: HV Side LV Side
	Other Access: Bolted Top Explosion Vent
Conservator & Breather: ☑ one of the following combinations:	☐ Top Inspection Plate ☐ Pressure Relief Device
☐ Conservator: No / Breather: Free/Desiccant	Other:
☐ Conservator: No / Breather: Free	Hose Lengthftmeters
☐ Conservator: No / Breather: N2 System	Service On Line: Yes No
☐ Conservator: No / Breather: N2 System ☐ Conservator: No / Breather: N2 Blanket	
Conservator: Yes / Breather: Bladder	Full-vacuum Rating: Yes No
Conservator: Yes / Breather: Free/Desiccant	COMMENTS:
☐ Conservator: Yes / Breather: Free Desiccant Condition: ☐ Good ☐ Needs Replaced	
Desiccant Condition: 🔲 Good 🔲 Needs Replaced	rev. 1/13/22



MAKING IT EASY: Download pre-populated forms for your equipment and save time!

Log in at SDMyers.com ▶ Sampling Forms ▶ Select Equipment ▶ Sampling Form Packet

Highlighted fields ARE REQUIRED AT MINIMUM.

Sampling & Inspection Report - LTC, OCB, SWITCH, and MI				
	(Circle/Check Choices Below)			
Date Technician Customer Number	Tests & Packages LTC Pac LTC Critical* OCB Pac Switch Pac Particle & Filming* Particle Count*			
Customer Name	OS(D877) KF Moisture DGA, syringe # DBPC PF Furan Metals PCB			
Sub Name	Specialty Testing Corrosive Sulfur* Flash/Fire Point* Resistivity* Viscosity* Other*:			
Unit No.	D1816**: 2 mm gap 1 mm gap *Additional Plastic Bottle **D1816: 16 oz Glass, per gap tested			
Other	Liquid Type Oil FR 3 Beta Env-200			
Manuf Manuf. Date	Silicone Biotemp Alpha-1 Hydraulic R-Temp Luminol Midel Other			
Serial No	Hazmat Shipping Required for the following Liquid Types: Askarel / Pyranol Wecosol Perclene			
Model Number	Wemco-NF PCB Contaminated Sample >=450 ppm			
Tap Changer for TC #	Equipment Type LTC Arc in Oil LTC Resistor LTC			
Voltage	Transfer/Diverter Compartment Selector Compartment DETC Motorized DETC Vacuum LTC OCB Switch Reclosure Disconnect Switch			
liters	Bushing Drum Stor. Tank DryMax Other:			
Selector Range (LTC Only): Lower (-) Raise (+)	<u>Misc</u>			
(usually from -16 to +16)	Silica Gel / Desiccant? Yes No			
(see EXAMPLE lower right)	Vacuum Interruptor? Yes No			
Visual Inspection / Gauge Readings	Top FPV in. Valve Plug Bottom FPV in. Valve Plug			
Liquid Level: Very Low Low Normal High Top Liquid Temperature:°C	COMMENTS:			
Press./Vac Gauge Reading: Pressure (+) Vacuum (-) Paint: Good Fair Poor	EXAMPLE <u>Selector Range / Existing Sweep Range</u>			
Leaks: No Yes	Lower position (-) Raise position (+)			
If Yes, where? Existing Sweep Range (LTC Only): fromto (see EXAMPLE to the right)	POSITION INDICATOR			
Tap Counter Reading (LTC & SVR Only):	R B			
Additional Information:	12 Neclinphous 12			
Conservator & Breather: ☑ one of the following combinations: ☐ Conservator: No / Breather: Free/Desiccant ☐ Conservator: No / Breather: Free ☐ Conservator: No / Breather: No	Soloston Parago Lawar () 40 Pairs (1) 40			
 □ Conservator: No / Breather: N2 Blanket □ Conservator: Yes / Breather: Free/Desiccant □ Conservator: Yes / Breather: Free 	Selector Range: Lower (-) 16 Raise (+) 16 Existing Sweep Range: from 0 to +14 (Do not record the existing hand position.)			
Desiccant Condition: ☐ Good ☐ Needs Replaced	rev. 1/13/22			